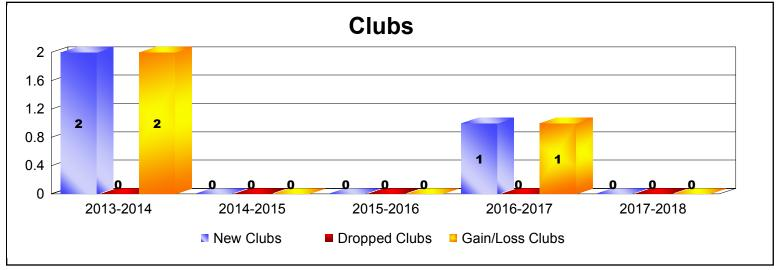
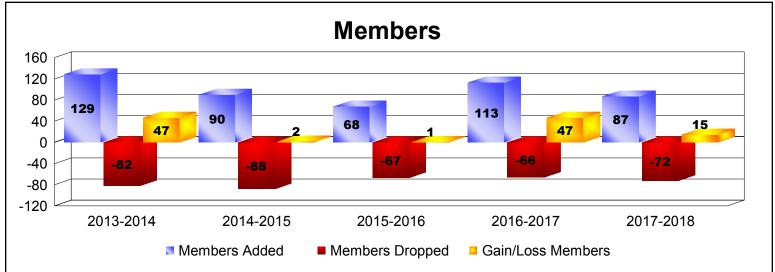
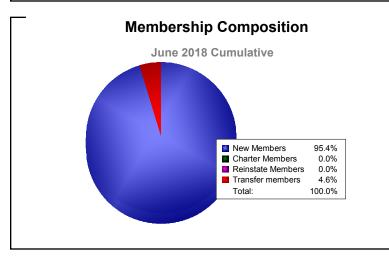
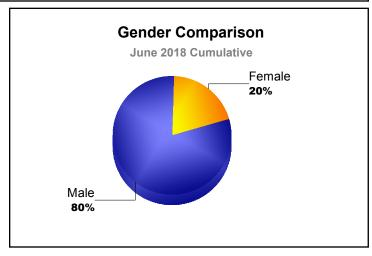
District 111NB As of June 2018 Cumulative

Year	New Clubs	Dropped Clubs	Gain/ Loss Clubs	New Members	Charter Members	Reinstate Members	Transfer Members	Total Member Added	Total Members Dropped	Gain/ Loss Members
2013-2014	2	0	2	84	40	0	5	129	-82	47
2014-2015	0	0	0	82	0	0	8	90	-88	2
2015-2016	0	0	0	64	0	2	2	68	-67	1
2016-2017	1	0	1	86	20	0	7	113	-66	47
2017-2018	0	0	0	83	0	0	4	87	-72	15
Average	1	0	1	80	12	0	5	97	-75	22









MBR0065 Page 1 of 1 8/27/2018 9:22:35AM